Multi Label Based Feature Classification Model In Bigdata Information Extraction

Manjunatha Swamy C^{*1}, Dr.S.Meenakshi Sundaram², Dr.Lokesh M R³

^{*1}Research Scholar, Dept. of CSE, GSSS Institute of Engineering & Technology for Women. Affiliated to Visvesvaraya Technological University, Belagavi Mysuru, Karnataka, 570016, India

²*Professor & Head, Dept. of CSE, GSSS Institute of Engineering & Technology for Women*

Affiliated to Visvesvaraya Technological University, Belagavi

Mysuru, Karnataka, 570016, India

³Professor Dept. of CSE, Vivekananda College of Engineering & Technology

Affiliated to Visvesvaraya Technological University, Belagavi

Puttur, Karnataka, 574203, India

Abstract

Background: Big data information extraction is very important in data analysis, data discovery and mining. Classification of data with label is mutual exclusive and each sample of data is assigned to only one label generally, Information extraction collects different documents as input and produce different representations of relevant information with different criteria. Multi label concept is a framework to learn from objects with many diversifications and more semantics. Here Further to enhance effectiveness of information extraction in bigdata by setting the delta and omega factors to get data relevance. Methods: Adapted algorithm is proposed which perform direct label classification instead of transforming the problem to different subsets of problems. Existing system focus on shared subspace for multi view representation and integrating view specific discriminating modeling is not much considered. Here an algorithm is proposed to improve shared sub space exploitation and view specific information extraction and to minimize loss of multilabel to incorporate shared information among different views by improving dimensionality, precision, loss and effectiveness using Particular Information extraction for multi view multi label (PIMM) approach. Findings: All the experiments were carried out with different datasets on the number of iterations and fitness of the attributes to validate the effective performance of the proposed algorithm. Experimental results and graphs shows proposed methodology improves the overall performance of information extraction. Novelty: A Particular Information extraction for multi view multi label (PIMM) model is put forward to handle many cases with accuracy factor is the main focus of the paper. multilabel based classification algorithm and multilabel based extraction algorithm are the two important methods used in this approach. Using data set and labels it's analyzed that further can highlighted to upgrade with more focus on shared subspace for multi view representation. Experiments were conducted on datasets to analyze the patterns in the number of iterations and various attributes used over selection. The improvement in classification task and shared subspace with multiview representations features leads to better classification and accuracy of the proposed model compared to other nature inspired techniques. Keywords- Big data information extraction, classification, Multiview-multiobject model, orthogonality, PIMM model. Dimensionality.

Date of Submission: 05-03-2023Date of acceptance: 18-03-2023

I. INTRODUCTION

Many real time applications objects will have different representations with semantics as example in video annotation the making of film and representation of film by making use of different aspects of the movie like audio clarity, video picture formats and frames, here the challenge is how to integrate multiple types of dissimilarity in efficient and accurate way so that multi label based multi view approach helps to address above mentioned critical problems. In space different views representations, feature dimension of particular ith view, Y be the label space with q class labels. In the given training set D in order to get predictive model from training set D which assign proper label to the new instance. Authors proposed different solution which reduces noise and redundancy to match each view to shared space and task is executed in independent way. Alternative representation of color model Hue Saturation value(HSV) view and grid view can be used to reduce the limitation in filling communication between views in the model, each view contribute specifically to multi label prediction is ignored. For example if we consider yellow color and mango here in this representation attributes

can't be identified by HSV and GIST view structures, to address these problems proposed approach PIMM is used to minimize losses between views and multi label loss if any.

Communication between different views and each view is contributing uniquely in multi label prediction is considered in the proposed model. Attributes like noise, redundancy, mean, standard deviation, average precision, errors, ranking loss and F score details is incorporated. In multi label problem there is no protocol that how many of the classes instance can be assigned to and orthogonal based coding often used in multi class classification⁽¹⁹⁾ where binary classifiers used as extended to multi class, usually classifier will estimate code word and then computes distance between the labels and nearest one assigned to label. Inter orthogonality with other classes cause in different class to overlap each other to improve feature classification performance effectively.

The main objective of multi label learning is to fully integrate various representations of single object and to assign proper rich semantics to it and many views usually contain shared and specific parts. Exploitation and view specific information extraction of bigdata which has network concept altogether loss function is one of the key element in neural networks, here loss is denoted as function and used to calculate the gradients as to update weights of network given below using PIMM approach, Later in order to extract specific information of a particular view but we do extract from base information by excluding all shared information, the whole framework is to minimize the loss with proposed PIMM model.

Here in this paper mainly to demonstrate how ensemble technique used to ensure better performance obtained from any of the dataset and to compare two or more different analytical model and synchronize results to increase accuracy of data retrieval methods with respect to boost random forest model is an best approach, also to increase significance of classification ^{[15][17]} performance of the model. Each iteration verifying with multi label sets if the condition is holds good then fitness of data will be measured using standard function. As observation illustrates that each label is associated with unique feature ⁽¹⁶⁾with data, then label is added with function add() to verify the adaptability, then combination of suitability is constructed if not associated then standard function used to generate data with random() function. Basic data model in the given set used with another function crossover () to enable multiple selection between p1, p2 sets with parameter to obtain new possibilities.

The flow of paper starts with defining multi label classification approach in bigdata information extraction followed by related work which defines detailed about methods and how pattern recognition works followed with architecture and algorithm to define process of multilabel approach(9). Procedure adapted with mathematical model to support implementation. Later comparison of various attributes like Accuracy, HLoss, HLoss(D,L), Mean and standard deviation to give how evaluation metrics help to improve performance in information extraction.

II. RELATED WORK

1.1 Bigdata Information Extraction with multi label approach

Multiple methods are there to extract information from documents, the proposed approach use multiple websites as data. In unattended extraction technique information extraction and multilabel concept is used widely in many applications as in text categorization, bio informatics. Multilabel is classified into mainly two groups one is problem transformation method used to track multi label scenarios with other problems and binary relevance method is to transform multi label learning to binary classification to obtain ranking along with adaptation algorithm takes multiple algorithm to handle multi label data directly. Multi view collects the view of other method to overcome drawbacks or weakness to improve performance factor. During the analysis of duplicates on extracted objects by Stephan ortona proposed three step algorithms to perform validation blocking and scoring which further focus on ontology constraints and entity extraction system to boost extraction process by using wrapper function over data.

Niraj kumar proposed Text classification(1) and topic modeling of web extracted data in 2021 which focus on topic models with Latent semantic analysis (LSA) algorithm, probabilistic semantic analysis and machine learning classifier approach which improves the performance of classification with bag of words model to improve accuracy and improve dimensionality. Most of the methods proposed having communication in view also accuracy is low and performance can be addressed with proposed technique. PIMM method improves performance of multiview to provide view specific information and provides more robust way of extracting but it not adapt to small frequent changes on bigdata.

Shoubiao Tan, initiates data extraction in library using label concept and diagram using pattern discovery algorithm, pattern recognition and extraction algorithms which ensures conception ambiguity in content of web pages with label library (13) using attributes as label tokens but here the drawback is to data representation is poor and inadequate to follow further extraction of data. Proposed method shows significant improvement in precision, recall and F score with increase in performance, accuracy is obtained.

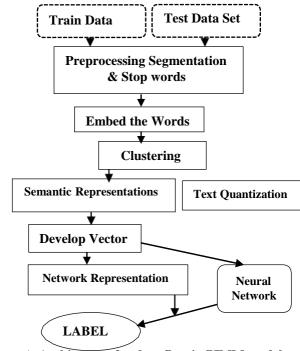
1.2 Information Exaction with pattern recognition and Extraction

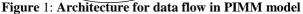
Information extraction using pattern recognition with multilabel concept solves major problems of existing approaches. Unattended web extraction proposed by super string algorithm extended with pattern matching algorithm to extract data from the web pages without any computational impacts on the system. Here they used crawling approach, rule based method, learning based method to fetching information efficiency and provides cost comparison analysis of noise, redundancy, mean and standard deviation with loss average analysis by which performance is analyzed. An analytical study of information extraction from unstructured data by kiran adnan focus on relation extraction (7) using named entity recognition with CNN algorithm to address variety of data and different data types with higher efficiency and accuracy. Data preprocessing, data extraction and transformation is limited in scope which uses text, image, audio and video with transparency coverage with accessibility using bigdata(4) information extractions.

Timon C Du Feng Li, discussed managing knowledge on the web to extract ontology from html web using six phase approach provides very structured and relevant information with attributes like class name, elements and term frequency to achieve content based search using keyword and to put on automation of web based on ontology extractors. But it is limited in bringing automation and searching is moderate. Mihai Surdenau and ramesh, Focused on multi instance(14) and multilabel learning for extracting relations in web, using approaches like deterministic model, distant supervision model using attributes relation level classifier with not much effectively incorporating data sets as resources are distributed, moderately effective in nature. Wook shin Han discussed on supportive effective when extraction mainly focus on spatial relationship using elements of DOM tree when web page rendered in browser using approach robust tuple extraction system with spatial relationship and X-path.

III. PIMM MODEL ARCHITECTURE

System flow in the proposed model is shown in Figure 1 which represents preprocessing starts with training the data set collected from various sources further it is tested to put in preprocessing part and segmentation will be deployed if any stop words are there it may be eliminated and words with similarity is added and grouped as per procedure then clustering is followed plays an significant role in doing analysis. Semantic representation is followed to maintain ordering, represented as vector with help of proper network as neural network then label part is associated with process to incorporate multi view approach(2) and another text quantization finally label with multipurpose is with unique view concept will be repeated further so that it can be used in multipurpose. Then preprocessed data input as tested data and tested data set is obtained, a systematic approach is deployed to as segmentation and stemming process to remove any unnecessary combination, clustering is used to represent data as semantic data and text quantization. Vector methods are used to showcase the visualization of data (5), Network representation is used to incorporate all unnecessary data later data is labeled to improve identification.





Then preprocessing of data by data input as tested data and tested data set, systematic approach is deployed to as segmentation and stemming process to remove any unnecessary combination, clustering is used to represent data as semantic data and text quantization. Vector methods are used to showcase the visualization of data(5), Network representation is used to incorporate all unnecessary data later data is labeled to improve identification.

IV. MULTILABEL BASED CLASSIFICATION ALGORITHM

The multi label Bigdata information exaction are developed by using multi label approach is as follows,

1.1 Adopted multilabel based classification algorithm for Bigdata Extraction

An algorithm shown below, demonstrate how ensemble technique which ensure better performance from any of the dataset to compare two or more different analytical model and to synchronize results to increase accuracy of data retrieval methods with respect to boost random forest model is an best approach, also to increase classification(12) performance of a model. Every iteration verifying with multi label if the condition is holds good then fitness of data will be formulated using function fitness(). Each label is associated with unique feature with data then label is added with function add(), then combination suitability is constructed if not associated then with random() generating parents data model in the given set. Use crossover() to enable multiple selection between p1, p2 parameter to obtain new possibilities.

INPUT: Trained labeled data set and Tested data such asfeature set, Modified Node

OUTPUT: New Possibilities of multi labeled data with Preexistence Dataset, with new features.

STEP 1: To Multilabel Ensemble data:for i=1 to n iterations do

Check fitness = Calculate_Fitness(Item)Fitness is calculated to replace N data Find Fitness(item) end for

STEP 2: To generate random data with labelfor each label I in data[] do lab_add=Add_label(data[]) lab_add=prepare_comb parents=gen_ran_parents(label_combi)end for

STEP 3: Perform data recombination for each parent in parents set[] do

sub_child=cross_over(p1,p2)mutation=TRUE

mutation mut_child=mutation(p1, p2)To get new possibilities.

Generate sub nodes of set, as p1,p2....pnif, here F is associated with(F1...,Ff) do for I range from i=1 to f Recall to function Cross_over(p1,p2) if ends for ends

In the algorithm it is very clearly specified that data is randomly train data set further check for reproduce with preexisted data set. Using label approach data is combined with different patterns and possible features of data set create N number of child nodes as instance with relevance to the dataset taken to build tree to resolve the efficiency and achieves optimize information. Algorithm proposed avoids limitations in with data lists with repetitive occurrences.

V. BIGDATA EXTRACTION MULTILABEL MODEL

The data extraction using label model(12) is implemented by adopting multilabel classification approach with validation flow and mathematical model as follows,

1.1 Procedure for Web Extraction Algorithm

In the block diagram given below shows data set is collected to preparation with set of resources, preprocessing in order to identify tokenization with stop words and stemming can be obtained. Stemming is very reliable in nature to verify data set is having any type of repeated words for further processing. Selection of features with ranking or relevance method then it leads to multi label classification(12) with algorithms altogether it act as next move is evaluation process later. Algorithms are associated with design part of an algorithm. With ranking or relevance method then it leads to multi label classification with algorithms altogether it act as next evaluation process later. Algorithms are associated with design part of an algorithm. Sample data and estimation process is correlated with each other, the selection and recombination selection is related to each other hence this algorithm will work as described.

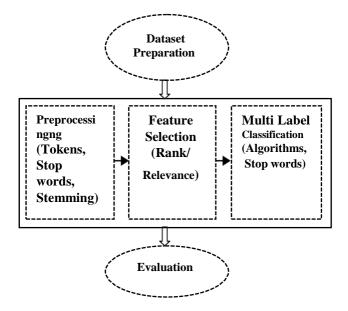


Figure 2: Multi label Data Extraction Model

2.2 Mathematical Model

In accuracy set of label is predicted for a sample must match exactly corresponding set of labels in less ambiguity with exact match ratio 1 where number of correct predictions divided by total number of examples if considered that prediction is correct if and only if predicted binary vector equal to binary vector. In expression n is the number of training examples, Yi is the true labels for ith training example and jth class, predicted labels for the ith training example also Yi is the target and Zi is the prediction. Evaluation metrics for multi label classification that we used when comparing performance of four models, D is the multi label

data set with |D| instances each has set of labels Yi and H be the classifier and Zi be the predicted labels of an instance Xi then, common labels and intersection between two data set is analyzed

Accuracy
$$(ML) = \frac{1}{n} + \sum_{i=1 \atop m \neq i}^{n} \mod \left(\frac{\operatorname{Yi} \cap \operatorname{Zi} \cap \operatorname{Xi}}{\operatorname{Yi} \cup \operatorname{Zi} \cup \operatorname{Xi}} \right)$$

Recall $(ML) = \frac{1}{m} + \sum_{i=1}^{n} \mod \left(\frac{\operatorname{Yi} \cap \operatorname{Zi} \cap \operatorname{Xi}}{(\operatorname{Yi} \cup \operatorname{Zi})} \right)$

Hamming loss can be used in multi label classification helps in identifying fraction of wrong labels in total number of labels, in multiclass classification hamming loss can be calculated as the hamming distance y_true and y_pred here in multi label classification hamming loss focus on individual labels. When compared to three techniques in terms of accuracy score, binary relevance and label power set techniques will be suited for multilabel classification due to their higher accuracy score as given in equation below.

Hamming Loss(MLHL) =
$$\frac{1}{m} + \sum_{i=1}^{n} \frac{|Y_i \cap Z_i \cap X|}{|(Y_i \cup Z_i)|}$$

In the above equation $\alpha\beta\Upsilon$ are the factors which control loss tern interaction which then control the model to have output labels. Pi, Qi and Ri are the three different labels and Q j is label of i on j and denotes relevancy of labels created. mlmv can be calculated as

$$\sum_{i=1}^{lm\nu} \sum_{i=1}^{m} \sum_{j=1}^{q} y_{i}^{(j)} \log(y) {i \choose i} + \left(1 - \sum_{k=0}^{n} y_{i}^{(j)} \log(1 - y^{j}a)^{n-k} x\right)^{i}$$

)

In independent mode communication between all views is conducted and will not be considered much so PIMM exploits subspace relation using original dimensions, training set to minimize adversarial loss (lmv) adv

 $(lmv)adv = \sum_{i=1}^{p} \operatorname{Vd} \sum_{k=1}^{r} \operatorname{z}\binom{k}{i} \log \operatorname{Z}\binom{k}{i}$

Shared loss together can be computed as PIMM is not on independent mode way as H and D parameter, Vd is the views on dimensionality to collects all information from all views with well semantics hence all loss represented as

$$L(mlmv) = (lmv)adv + lmv$$

VI. RESULTS DISCUSSION

1.1 Implementation

Multi label metrics are deployed to find out performance evaluation with hamming loss, precision, Hamming loss with instance of domain data samples mentioned as |D|, labels total count is considered as |L| and Yi is used to denote true or truth and Zi is to represent prediction of label over data set D. Xi is to predict, L may have any number of labels for example 4 then Q holds values over Yi for example 3 then n=in binary representation it will be as 1 1 1 0 and 1 1 0 0, then do sum of all data points and divide with number of points and having XOR function on Xi, Yi, so Yi XOR is ^Yi. Further it depicts much information on achieving performance as shown below, various authors parameters are considered with proposed model PIMM achieved best performance over other algorithms. Accuracy of the model is 96.5 compared to other model as tabulated. HLoss is also minimal compared to other whereas mean and standard deviation is moderately high is achieved.

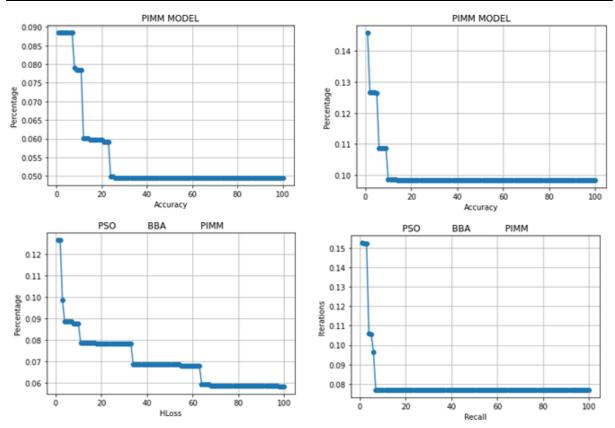
Hamming Loss(MLHL) =
$$\frac{1}{|\mathsf{D}s|} + \sum_{i=1}^{|\mathsf{D}s|} \frac{|\mathsf{YinZi}|}{|\mathsf{L}|}$$

2.2 Software Requirements

To demonstrate the significance improvement in the proposed algorithm is tested using data set, comparative methods and evaluation metrics. The data set considered is ionosphere.csv file with 34 features set, 452 rows of data and validation factor considered as 70 to 30 over the split up data using metrics as y_true, y_pred, Loss, HLoss, Recall and precision. Other parameters as K value in KNN, number of variables, maximum number of iterations to perform feature classification(16) based on label and subspace. The data is modeled with selected features as number of trained labels, number of validation to increase the accuracy and to obtain data convergence and used python libraries.

In general, three approaches are usable: web mining usage, content mining on the web, and structure mining. In addition to the combined tags and value similarity CTVS method, DOM (Document object model) tree structures can also be used. Redundant data records RDR rule, QRR query-related record extraction, operator used The DOM model, the Machine learning method, and the successive steps of the proposed method, the iForest anomaly detection algorithm are listed.

Random Forest and Multi-Layer Perceptron (MLP) classifiers are also used in order to address web information extraction(17)(8) and make it more efficient. Fitness of attributes has been obtained for a number of iterations, as shown in Figures 4 which describes how algorithm yields better fitness with number of iterations, In figure 5 shows algorithm affects fitness attributes over n number of iterations using -1 iteration values and in figure 6 elaborated to describe attributes using N iterations in each case it significantly shows the improvement in obtaining information extraction



Multi Label Based Feature Classification Model In Bigdata Information Extraction

Figure 3: PIMM algorithm to compare accuracy, HLoss, Recall and iterations with three different algorithms.

1.3 COMPARATIVE ANALYSIS AND DISCUSSION

Authors	Accuracy	Re call	HLoss	HLoss (D, L)	Mean, Sd
Xuwan Hu	78.1	66.2		66.5	
Steph anoOrnento	78	76.5		78.5	
Kiran Adnan	96.3	55.5	50.5	80	82
Syed Usama	90.1		65		
Wook Shin Han	68				84
Yaiji n Lin	60				
Niraj Kumar	62.2			66	
M S Gayathri		55.6	1	65	76
Shou biao		83.5		77	
Proposed PIMM model	97.5	90.2	70.5	95.3	98

Evaluation metrics for multi label information extraction (18) above table and in figure 4 noticed that analysis clearly shows the significance of the multi view and multilabel approach to make more accurate and improve the performance each and every method existing shows discrepancy with HLoss parameter where its maximum, so PIMM method will minimize that loss to help web information extraction more effective, with respect to data set D instances and set of labelsour approach improves. Mean and standard deviation is also important parameter to ensure effective information extraction.

In Fig.3 attribute accuracy is taken to consideration and compared by different methods in which top three models achieved recall factor to great extent, accuracy with iterations associated with multilabel approach this method has drawback in achieving expected result later, which is better compared with other approaches. In the proposed PIMM model it shows we able to reach 90% in accuracy. Variation in the model with iterations is initially high and later its reducing with continuously and becoming constant in variation. HLoss(D,L) graph wit recall attribute shows different parameters to support identification of wrong labels in data set |D|, each instance is associated with multi labels, labels may be duplicated those can be recognized here PIMM method achieves identification of labels as 60.5% factor to support MVML approach.

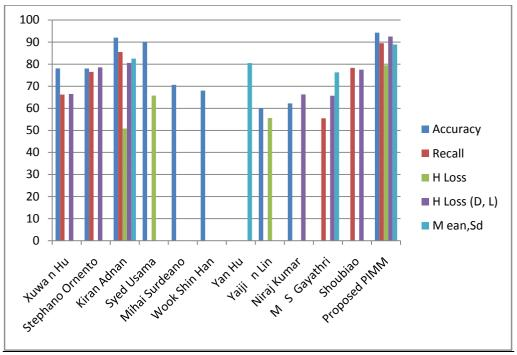


Figure 4: Accuracy and other evaluation matrices of web extraction.

In Figure 4 accuracy is analyzed with various approaches, proposed PIMM method shows standard accuracy factor compared to other methods as described there is significant achievement in all factors recall, HLoss, HLoss(D,L) and mean. where one more method discussed by kiran adnan achieved accuracy with 92 percent of improvement, other models is not commanding over the factors. Syed usama again discussed the effect of multi label approach to obtain accuracy much better way having drawbacks with n number of labels that will be improved by 90.1 shows elementary improvement in accuracy.

VII. CONCLUSION

Bigdata information extraction proposed to highlight the key advantages and improve the performance of classification task with classes and each label is mutual exclusive, each sample of data is assigned to only one label. Information extraction collects different documents as input and produce different representations of relevant information with different criteria. PIMM model is put forward to handle many cases with accuracy factor. Using data set and labels its analyzed that further can highlighted to upgrade with more focus on shared subspace for multi view representation and integrating view specific discriminating modeling is not much considered. Further to enhance effectiveness of shared and specific information by setting the delta and omega factors in order to fuse different information from different view point, Online analysis of relevance with any redundancy analysis also been incorporated.

REFERENCES

- [1]. Abdullamit Subasi, Emir Kremic," Comparision of adaboost with multi boosting for phishing website detection", Vol 168, pages 272- 278, 2020.
- [2]. Abdulhamit subasi, Esrra Molah, Fatin Almkallawi, "Intelligent website detection using random forest classifier", ICCIS, 2019.
- [3]. Abdullah moubayed, Mohammed Noor, "Optimized random forest model for botnet detection based on DNS queries", IMNSA, 2016
- [4]. Bil Yuchen Lin, Ying Sheng, "FreeDom A Transferable Neural architecture for structured information extraction on web documents", Pages 1092-1102, 2020.
- [5]. Benoit Potvin, Roger Villemaire, "Robust web data extraction based on Unsupervised visual validation", pages 77-89, ACIIDS, 2019.

- [6]. Dongkyn Jeon, "Random forest algorithm for Linked data using parallel processing environment", pages 372-380, IEICE, 2016.
- [7]. Gutierrez, F., Dou, D., Fickas, A hybrid ontology-based information extraction system. J. Inf. Sci. 42(6), 798–820 (2016).
- [8]. H. A. Sleiman and R. Corchuelo," Trinity: On Using Trinary Trees for unsupervised web data extraction" IEEE Trans.Knowl.DataEng., vol.26,No.6, June 2014.
- [9]. Jian Wu, Victor S Sheng, "Multilabel active learning for image classification": An overview and future promise", Vol 53, Issue 2, March2021.
- [10]. Jianqing Zhu, Shengcai Liao, "Multi label convolutional neural network based attribute classification", vol 58, Feb 2017, pages 224-229.
- [11]. Kiran Adnan and Rehan Akbar, An analytical study of information extraction from unstructured and multidimensional big data, 2019.
- [12]. L Zhang, S K Shah, "Hierarchical multi label classification using fully associative Ensemble learning", Vol 70, pages 89-103, October 2017,
- [13]. Ily amalona sabri, Mustafa man, "Web data extraction approach for deep web using WEIDJ", Elsevier, Pages 417-426, 2019.
- [14]. Mihai Surdeanu, JulieTibshirani, Multi-instance Multi-label Learning for Relation Extraction, 2017.
- [15]. M.S.Gayathri, S.Tamil Selvi, Trinity Tree Construction For Unattended Web Extraction, 2015
- [16]. Mohemmed Hatami, Pooya Mehrmohammedi, pratham, "A muti label feature selection based on mutual information with ant colony optimization", 28th Iranian conference, 2020
- [17]. Myint Zaw, Pichaya Tandayya, "Multilevel label information extraction using CBbSA algorithm", 5th ICCSSE, July 2018.
- [18]. Martinez Rodrihuez Jose L, "Information extraction meets the semantic web": A Survey, Issue 2, 2020.
- [19]. Martyn Weedon, Dimitris Tsaptsnios, "Random forest explorations for URL classification", IEEE, 2019
- [20]. Niraj Kumar, R R Suman, Sanjay Kumar, Text Classification And Topic Modeling Of Web Extracted Data, 2021.