Electrode Materials Based on Oxides and Sulfides of Transition Metals and Their Composites: A Review

Qurt-Ul-Ain^{*1} and Muhammad Nadeem²

^{*1}Department of Basic Sciences, University of Engineering and Technology, Taxila 47050-Pakistan

Abstract

Supercapacitor, a fascinating electronic device in the field of energy storage possess extraordinary electrochemical characteristics which include enhanced life-cycle stability, fast mechanism of charging and discharging, high capacitance and energy density. In order to bring development and enhancing electrochemical features of supercapacitors, significant attention have been dedicated by researchers in fabrication and novelty of electrode materials. In this regard, composites based on transition metals as electrode materials for supercapacitors have been envisioned. Particularly, transition metals-based oxides, sulfides and their composites along with consequences have been reviewed.

Keywords: Transition metal, electrochemical, supercapacitor, electrode material, metal oxide, metal sulfides

Date of Submission: 05-06-2022

Date of acceptance: 20-06-2022

I. INTRODUCTION

Immense focus have been employed in supercapacitors owing to their superior characteristics of excellent cyclic stability, high value of capacitance, high energy density and fast charge-discharge capabilities when compared with traditional capacitors or batteries [1]. For technological advancements, these specific properties significantly influence the capabilities of supercapacitors while applying in any energy storage device. Easy packaging, low-cost maintenance, large heat range and low weight are the characteristics of supercapacitors which give superiority to it over other devices that can store energy [2].

Depending on supercapacitors' charge-discharge phenomenon, following types are allocated: electricdouble layer capacitors (EDLCs) whose separation or accumulation of charges takes place at electrodeelectrolyte interface for capacitance, and pseudocapacitors (PSC) in which the capacitance is derived as a consequence of redox reaction occurring reversibly at electrode's surface [3]. In EDLCs, active materials having composition of carbon were reported to be employed because they possess excellent life cycle yet are deficient in energy density. While on the other hand, metallic oxides as well as metallic sulfides and conducting polymers have been employed as active material as they possess excellent capacitance but the negative consequence of compromised stability [4-6]. Recently, hybrid supercapacitors have been investigated in which EDLCs as well as pseudocapacitors have been joined together [7].

1.1 The key Parameters for Determining the performance of supercapacitor

For the purpose of determination of efficiency and performance, supercapacitor is tested from its lifecycle, capacitive property, energy as well as power density [8]. For increment in the power as well as density, it is recommended that there must be a significant value of specific capacitance and the range of potential. Range of operating potential is significantly dependent on electrolyte that is to be employed. Electrochemical supercapacitors based on aqueous electrolyte can possess the potential window ranging from 0V to 1V. In case of non-aqueous electrolyte employed in electrochemical supercapacitors, a wider potential can be acquired as compared to aqueous electrolyte. While ionic liquid-based electrolytes are found to be operating at even higher potential window of 3.5V [9].

Properties of electrode materials are also very crucial in order to determine the capacitive behaviour of supercapacitor. Ideal material for electrode should certainly possess following characteristics:

- 1. Higher specific surface area, as specific capacitance is directly dependent on it.
- 2. Controlled porosity, as the rate capability and specific capacitance are influenced by it.
- 3. Higher electronic conductivity, as it is crucial to determine the power density and rate capability.
- 4. Electroactive sites are mandatory as they permit pseudocapacitance.
- 5. Higher chemical as well as thermal stability, as cyclic stability is greatly influenced by this factor.

¹ Qurt-Ul-Ain (q525annie@gmail.com)

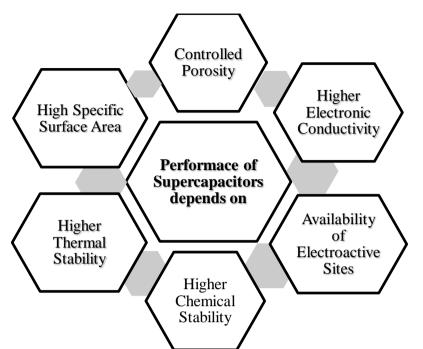


Figure 1: key Parameters for Determining the Performance of a Supercapacitor

II. TRANSITION MATEL-BASED ELECTRODE MATERIALS

Due to the possession of unique and extraordinary physical as well as chemical properties, various nanomaterials have been found to be an appropriate candidate for their applicability in fields of energy storage e.g. supercapacitors [10]. In present review, electrode materials based on oxides and sulfides of transition metals and their composites are comprehensively discussed. In order to meet the technological advancement, their properties, modification and developmental works are also reviewed.

2.1 Metallic Oxides-Based Electrodes

Metallic oxide are to be utilized for various applications of energy storage, specifically as materials for fabrication of electrodes of supercapacitors having characteristics of environmental friendly, cost-effective as well as highly capacitive behaviour [11-17]. While fabricating metallic oxides, various strategies e.g., formation of nanoarchitectures, joining composites of oxides with numerous oxidation states and more than one metallic oxide composites make them capable for application in electrochemical storage devices partaking elevated energy and power density as advanced electrode material.

Various oxides metals e.g., Mn, Ni, Co, Fe, etc. having pseudocapacitive characteristic have been extensively studied owing to their superior characteristics of cost effectiveness, reversible faradaic redox reaction and higher theoretical capacitances and thus they get excel in the perspective of specific capacitance over carbon-based materials [14, 18-29]. There are some more transition metal oxides in which faradaic behaviour is observed in their charge storage mechanism and they are: RuO_2 , Co_3O_4 , Fe_3O_4 , NiO, MnO₂, IrO2, CuO and V_2O_5 [30, 31].

2.1.1 Binary Transition Metal Oxides-based Electrodes

Despite of exhibiting outstanding electrochemical performance, metal oxides are reported to be inferior in electrical conductivity and rate capability. Multiple studies reveal that in various bimetallic oxides, good electrical conductivity, higher thermal and mechanical stability together with active sites aimed at redox activity lead to higher specific capacitance of them when compared to their corresponding single metallic oxides [32-40]. Similarly, binary metallic oxides like, NiCo₂O₄ expose much developed electrical conduction than that of the oxides of cobalt and nickel. In case of FeCo₂O₄, it also exhibits extraordinary electrochemical activity as both cobalt and iron exhibit good electrochemical performance and this delivers extra functioning sites for redox activity than their corresponding single counterparts [22].

2.1.2 Mixed-Transition Metal Oxides-Based Electrodes

In order to achieve high performance of supercapacitors, another idea that is gaining significant attention is that of the fabrication of electrodes based on mixed metal oxides by incorporating a number of

functionalities in organic framework of metals (MOF) and developing high surface area and some of them are: as $ZnO@ZnCo_2O_4$, CuO@NiO, Fe_2O_3/Co_3O_4 , $NiFe_2O_4/Fe_2O_3$, $Fe_2O_3@TiO_2$, $Co_3O_4/NiCo_2O_4$, , $Co_3O_4/ZnFe_2O_4$, $Cu/Cu_2O@TiO_2$, $ZnO/ZnFe_2O_4$, NiO@ZnO, $ZnO@Co_3O_4$, $Fe_2O_3/NiCo_2O_4$, and CuO/Cu_2O [41-55].

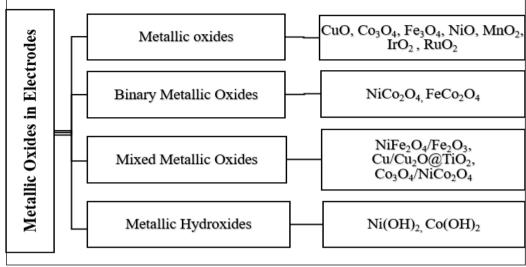


Figure 2: Numerous Electrode Materials of Metallic Oxides

2.1.3 Metallic Hydroxides-based Electrodes

Further, transition metal hydroxides-based electrodes like $Ni(OH)_2$, $Co(OH)_2$ etc. are likewise playing significant role in enhancing the capacitance of supercapacitors, as in between their layers, there is enough space, and they also impart their role in redox reactions. Although higher charge storage is offered by transition metal hydroxides as compared to their corresponding metal oxides, but they still have lesser electronic conductivity as compared to their corresponding oxides. As compared to their corresponding oxides, lower structure stability is exhibited by transition metal hydroxides, as a consequence of which they offer decreased cycling stability. However, multiple strategies are found applicable in order to minimize this limitation and enhance the cycling performance such as layered engineering of transition metal hydroxides by utilizing the cation and anion doping process [56].

Despite of exhibiting satisfactory electrochemical characteristics, transition metal oxides still possess limited conductivity and thus offering decreased rate capability. So, practically capacitances of metal oxides differ much from theoretical assumptions because they are intrinsically deficient in electronic and ionic conductivities[57]. In order to adjust the nanostructure of metal oxides, some significant strategies are employed which include, incorporation of metallic oxides into substrate which are conducting, fixing of metals with the intention of boosting the conductivity plus redox reaction and linking transition metal oxides composites with various oxidation states etc. [15, 56, 58-60].

2.2 Transition Metal Sulfide-based Electrode Materials

Other potential materials utilized for fabrication of electrodes for energy storage applications are transition meta sulfides and they are CoS, MoS, FeS, NiS, MnS etc., and they own extraordinary electrochemical characteristics [61]. Transition metal sulfides are found to have much superior electrochemical properties that that of electrochemical characteristics of transition metal oxides and these characteristics are attributed to the existence of sulfur in transition metal sulfides instead of oxygen atom. Electron transfer process is much easier and facilitated by inferior electronegativity in sulfur atom in structure of sulfides of metals. Hence, more flexibility is introduced in the fabrication of nanomaterials due to the replacement of oxygen with sulfur [62].

Supercapacitors besides Lithium-ion batteries are the arenas of research in which transition metal sulfides consume tremendous concentration be indebted to distinctive characteristics of them for instance, unique optical along with electric properties and these properties are significantly enhanced when nanocomposite structures are prepared by combining other materials [63]. Excellent electrical conductivity, good redox activity, significantly high specific capacitance, low electronegativity of sulfur in them and unique structure of crystal lattice are the distinctive properties due to which transition metal sulfides exhibit excellent electrochemical characteristics and are emerging electrode materials [64]. These extraordinary electrochemical

features of transition metal sulfides generally belong to their particular structure with outstanding morphology of surface in terms of uniqueness in shapes like nanowires, nanorods, hierarchical etc. Extensively studied pseudocapacitive materials called transition metal sulfides also possess the efficiency of supplying high energy density [65-71].

2.2.1 Binary Metallic Sulfides as Materials for Electrodes along with their Composites

From corresponding metallic oxide or metal hydroxide precursors, a number of metal sulfides have been reproduced hydrothermally processed through bartering anion, who follows Kirkendall mechanism in which effective growth of tunable morphologies like nanotubes, nanowires, nanosheets and nanoparticles [14, 72-76]. NiCoS nanosheets arrays arranged over carbon cloth is reported by Liu T et. al. as electrodes for supercapacitor application. Uniqueness in structure of this composite electrode material displays grander electrochemical activity attributable to accessibility of plentiful dynamic sites for reaction.

Binary transition metal sulfides involve their various composites along with various other materials like Oxides, sulfides and hydroxides etc. [77-81]. The sulfides, oxides and hydroxide which contribute towards composition of a nanocomposite with transition metal sulfides provide supplementary functioning sites for electrochemical redox reactivity so as for the expansion of rate performance and capacity. For the purpose of electrochemical energy storage, a lot of exertions have stood employed concerning the fabrication of mixtures based on binary metallic sulfides [82]. MoO2/MoS2, SnS2–SnO2, NiCo2S4@NiO, SnNi2S4, ZnS/MnS, CuS/MnS and CuWS/Ni are some more examples of synthesized materials founded on binary metallic sulfides composites intended for electrode material [83-90].

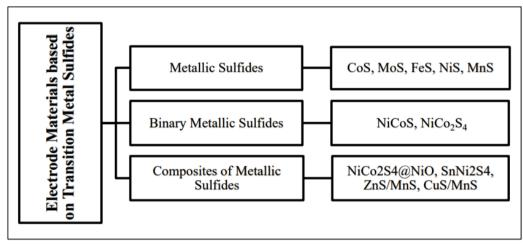


Figure 3: Metallic Sulfides as Materials for Electrode

Some major drawbacks of metal sulfides include the inadequate interlayer spacing in the encrusted material of transition metal sulfides that obstructs the transference of charge and applies constraints in the marketable application. Synthesizing composite of metal sulfides with Mxene and metal organic framework is great idea in order to minimize this drawback and enhance the interlayer spacing. Narrow band gap of transition metal sulfides and performing faradaic redox reaction while charging and discharging process results in the low potential window, short life cycle stability and energy density. This issue can also be addressed by utilizing anions with greater ionic polarizability so that metal sulfides may exhibit faster ionic diffusivity [90].

III. CONCLUSION

In this review, the oxides and sulfides of numerous metals applied in electrodes fabrication and their variation in application of supercapacitor have been comprehensively discussed. Electrode constituents built on metallic oxides in addition to their consequences have been reviewed. They were found as auspicious electrode resources owed to their possessions of cost effectiveness, reversible faradaic redox reaction and high theoretical capacitance, and specifically in terms of capacitance, they are preferred over carbon-based electrode materials. Despite of all these characteristics, as they lack in electrical conductivity intrinsically, still there application and utilization for commercial purposes are limited. To overcome this hurdle, binary metallic oxides, mixed-metallic oxides plus metallic hydroxides-based nanomaterials and various nanocomposites of them have also been investigated by many researchers and some of them are reviewed here. Transition metallic sulfides also were studied generally and explored for electrodes fabrication intended for utilization as supercapacitor applications. Existence of sulfur and its low electronegativity in metal sulfides makes them superior over metal oxides-based

electrode materials as metal sulfides possess some distinctive characteristics like good electrical conductivity, excellent redox activity, significantly high specific capacitance and unique structure of crystal lattice. Binary metal sulfides and their composites along with characteristics have also been reviewed.

REFERENCES

- Y. Wang, J. Chen, J. Cao, Y. Liu, Y. Zhou, J.-H. Ouyang, and D. Jia, "Graphene/carbon black hybrid film for flexible and high rate performance supercapacitor," Journal of Power Sources, vol. 271, pp. 269-277, 2014.
- [2] Y. Wang, Z. Shi, Y. Huang, Y. Ma, C. Wang, M. Chen, and Y. Chen, "Supercapacitor devices based on graphene materials," The Journal of Physical Chemistry C, vol. 113, pp. 13103-13107, 2009.
- [3] S.-E. Chun, B. Evanko, X. Wang, D. Vonlanthen, X. Ji, G. D. Stucky, and S. W. Boettcher, "Design of aqueous redox-enhanced electrochemical capacitors with high specific energies and slow self-discharge," Nature communications, vol. 6, pp. 1-10, 2015.
- G. A. Snook, P. Kao, and A. S. Best, "Conducting-polymer-based supercapacitor devices and electrodes," Journal of Power Sources, vol. 196, pp. 1-12, 2011.
- [5] Y. Zhu, S. Murali, M. D. Stoller, K. Ganesh, W. Cai, P. J. Ferreira, A. Pirkle, R. M. Wallace, K. A. Cychosz, and M. Thommes, "Carbon-based supercapacitors produced by activation of graphene," science, vol. 332, pp. 1537-1541, 2011.
- [6] D. Qu, L. Wang, D. Zheng, L. Xiao, B. Deng, and D. Qu, "An asymmetric supercapacitor with highly dispersed nano-Bi2O3 and active carbon electrodes," Journal of Power Sources, vol. 269, pp. 129-135, 2014.
- [7] R. Barik and P. P. Ingole, "Challenges and prospects of metal sulfide materials for supercapacitors," Current Opinion in Electrochemistry, vol. 21, pp. 327-334, 2020.
- [8] M. D. Stoller and R. S. Ruoff, "Best practice methods for determining an electrode material's performance for ultracapacitors," Energy & Environmental Science, vol. 3, pp. 1294-1301, 2010.
- [9] A. Balducci, R. Dugas, P.-L. Taberna, P. Simon, D. Plee, M. Mastragostino, and S. Passerini, "High temperature carbon-carbon supercapacitor using ionic liquid as electrolyte," Journal of Power Sources, vol. 165, pp. 922-927, 2007.
- [10] S. Saha, P. Samanta, N. C. Murmu, and T. Kuila, "A review on the heterostructure nanomaterials for supercapacitor application," Journal of Energy Storage, vol. 17, pp. 181-202, 2018.
- [11] M. R. Lukatskaya, B. Dunn, and Y. Gogotsi, "Multidimensional materials and device architectures for future hybrid energy storage," Nature communications, vol. 7, pp. 1-13, 2016.
- [12] A. S. Arico, P. Bruce, B. Scrosati, J.-M. Tarascon, and W. Van Schalkwijk, "Nanostructured materials for advanced energy conversion and storage devices," Materials for sustainable energy: a collection of peer-reviewed research and review articles from Nature Publishing Group, pp. 148-159, 2011.
- [13] V. Augustyn, P. Simon, and B. Dunn, "Pseudocapacitive oxide materials for high-rate electrochemical energy storage," Energy & Environmental Science, vol. 7, pp. 1597-1614, 2014.
- [14] M. Cui and X. Meng, "Overview of transition metal-based composite materials for supercapacitor electrodes," Nanoscale Advances, vol. 2, pp. 5516-5528, 2020.
- [15] S. Liu, K. San Hui, K. N. Hui, J. M. Yun, and K. H. Kim, "Vertically stacked bilayer CuCo 2 O 4/MnCo 2 O 4 heterostructures on functionalized graphite paper for high-performance electrochemical capacitors," Journal of Materials Chemistry A, vol. 4, pp. 8061-8071, 2016.
- [16] C. N. Chervin, R. H. DeBlock, J. F. Parker, B. M. Hudak, N. L. Skeele, J. S. Ko, D. R. Rolison, and J. W. Long, "Enhancing Liion capacity and rate capability in cation-defective vanadium ferrite aerogels via aluminum substitution," RSC Advances, vol. 11, pp. 14495-14503, 2021.
- [17] Y. Huang, L. Quan, T. Liu, Q. Chen, D. Cai, and H. Zhan, "Construction of MOF-derived hollow Ni–Zn–Co–S nanosword arrays as binder-free electrodes for asymmetric supercapacitors with high energy density," Nanoscale, vol. 10, pp. 14171-14181, 2018.
- [18] R. A. Patil, C.-P. Chang, R. S. Devan, Y. Liou, and Y.-R. Ma, "Impact of nanosize on supercapacitance: study of 1D nanorods and 2D thin-films of nickel oxide," ACS Applied Materials & Interfaces, vol. 8, pp. 9872-9880, 2016.
- [19] H. Liang, J. Lin, H. Jia, S. Chen, J. Qi, J. Cao, T. Lin, W. Fei, and J. Feng, "Hierarchical NiCo-LDH/NiCoP@ NiMn-LDH hybrid electrodes on carbon cloth for excellent supercapacitors," Journal of Materials Chemistry A, vol. 6, pp. 15040-15046, 2018.
- [20] Y. Zhao, H. Dong, X. He, J. Yu, R. Chen, Q. Liu, J. Liu, H. Zhang, R. Li, and J. Wang, "Design of 2D mesoporous Zn/Co-based metal-organic frameworks as a flexible electrode for energy storage and conversion," Journal of Power Sources, vol. 438, p. 227057, 2019.
- [21] K. A. Owusu, L. Qu, J. Li, Z. Wang, K. Zhao, C. Yang, K. M. Hercule, C. Lin, C. Shi, and Q. Wei, "Low-crystalline iron oxide hydroxide nanoparticle anode for high-performance supercapacitors," Nature communications, vol. 8, pp. 1-11, 2017.
- [22] K. Wasiński, M. Walkowiak, P. Półrolniczak, and G. Lota, "Capacitance of Fe3O4/rGO nanocomposites in an aqueous hybrid electrochemical storage device," Journal of Power Sources, vol. 293, pp. 42-50, 2015.
- [23] Q. Xia, T. Xia, M. Dai, X. Wu, and Y. Zhao, "A facile synthetic protocol of α-Fe 2 O 3@ FeS 2 nanocrystals for advanced electrochemical capacitors," CrystEngComm, vol. 23, pp. 2432-2438, 2021.
- [24] O. Ghodbane, J.-L. Pascal, and F. Favier, "Microstructural effects on charge-storage properties in MnO2-based electrochemical supercapacitors," ACS Applied Materials & Interfaces, vol. 1, pp. 1130-1139, 2009.
 [25] J. Xu, Y. Sun, M. Lu, L. Wang, J. Zhang, J. Qian, and X. Liu, "Fabrication of hierarchical MnMoO4· H2O@ MnO2 core-shell
- [25] J. Xu, Y. Sun, M. Lu, L. Wang, J. Zhang, J. Qian, and X. Liu, "Fabrication of hierarchical MnMoO4· H2O@ MnO2 core-shell nanosheet arrays on nickel foam as an advanced electrode for asymmetric supercapacitors," Chemical Engineering Journal, vol. 334, pp. 1466-1476, 2018.
- [26] H. Gu, Y. Zeng, S. Wan, S. Zhang, Q. Zhong, and Y. Bu, "A well-controlled three-dimensional tree-like core-shell structured electrode for flexible all-solid-state supercapacitors with favorable mechanical and electrochemical durability," Journal of Materials Chemistry A, vol. 9, pp. 16099-16107, 2021.
- [27] Z.-S. Wu, G. Zhou, L.-C. Yin, W. Ren, F. Li, and H.-M. Cheng, "Graphene/metal oxide composite electrode materials for energy storage," Nano Energy, vol. 1, pp. 107-131, 2012.
- [28] R. Bi, C. Zeng, H. Huang, X. Wang, and L. Zhang, "Metal–organic frameworks derived hollow NiS 2 spheres encased in graphene layers for enhanced sodium-ion storage," Journal of Materials Chemistry A, vol. 6, pp. 14077-14082, 2018.
- [29] R. R. Kapaev, F. A. Obrezkov, K. J. Stevenson, and P. A. Troshin, "Metal-ion batteries meet supercapacitors: high capacity and high rate capability rechargeable batteries with organic cathodes and a Na/K alloy anode," Chemical Communications, vol. 55, pp. 11758-11761, 2019.

- [30] Y. Zhang, Q. Ma, K. Feng, J. Guo, X. Wei, Y. Shao, J. Zhuang, and T. Lin, "Effects of microstructure and electrochemical properties of Ti/IrO2–SnO2–Ta2O5 as anodes on binder-free asymmetric supercapacitors with Ti/RuO2–NiO as cathodes," Ceramics International, vol. 46, pp. 17640-17650, 2020.
- [31] B. E. Conway, "Transition from "supercapacitor" to "battery" behavior in electrochemical energy storage," Journal of the Electrochemical Society, vol. 138, p. 1539, 1991.
- [32] B. Liu, B. Liu, Q. Wang, X. Wang, Q. Xiang, D. Chen, and G. Shen, "New energy storage option: toward ZnCo2O4 nanorods/nickel foam architectures for high-performance supercapacitors," ACS Applied Materials & Interfaces, vol. 5, pp. 10011-10017, 2013.
- [33] P. Ren, Z. Wang, B. Liu, Y. Lu, Z. Jin, L. Zhang, L. Li, X. Li, and C. Wang, "Highly dispersible hollow nanospheres organized by ultra-small ZnFe2O4 subunits with enhanced lithium storage properties," Journal of Alloys and Compounds, vol. 812, p. 152014, 2020.
- [34] Q. Zhou, J. Xing, Y. Gao, X. Lv, Y. He, Z. Guo, and Y. Li, "Ordered assembly of NiCo2O4 multiple hierarchical structures for high-performance pseudocapacitors," ACS Applied Materials & Interfaces, vol. 6, pp. 11394-11402, 2014.
- [35] X. Gao, J. Bi, W. Wang, H. Liu, Y. Chen, X. Hao, X. Sun, and R. Liu, "Morphology-controllable synthesis of NiFe2O4 growing on graphene nanosheets as advanced electrode material for high performance supercapacitors," Journal of Alloys and Compounds, vol. 826, p. 154088, 2020.
- [36] X. Hou, X. Wang, B. Liu, Q. Wang, T. Luo, D. Chen, and G. Shen, "Hierarchical MnCo 2 O 4 nanosheet arrays/carbon cloths as integrated anodes for lithium-ion batteries with improved performance," Nanoscale, vol. 6, pp. 8858-8864, 2014.
- [37] F. H. Hsu, S. Y. Hsu, C. W. Pao, J. L. Chen, C. L. Chen, J. M. Chen, and K. T. Lu, "Electrochemical properties and mechanism of CoMoO 4@ NiWO 4 core-shell nanoplates for high-performance supercapacitor electrode application studied via in situ Xray absorption spectroscopy," Nanoscale, vol. 12, pp. 13388-13397, 2020.
- ray absorption spectroscopy," Nanoscale, vol. 12, pp. 13388-13397, 2020.
 [38] H. Tong, Q. Meng, J. Liu, T. Li, D. Gong, J. Xiao, L. Shen, T. Zhang, D. Bing, and X. Zhang, "Cross-linked NiCo2O4 nanosheets with low crystallinity and rich oxygen vacancies for asymmetric supercapacitors," Journal of Alloys and Compounds, vol. 822, p. 153689, 2020.
- [39] C. Zhang, Z. Xie, W. Yang, Y. Liang, D. Meng, X. He, P. Liang, and Z. Zhang, "NiCo2O4/biomass-derived carbon composites as anode for high-performance lithium ion batteries," Journal of Power Sources, vol. 451, p. 227761, 2020.
- [40] J. Tang, Y. Ge, J. Shen, and M. Ye, "Facile synthesis of CuCo 2 S 4 as a novel electrode material for ultrahigh supercapacitor performance," Chemical Communications, vol. 52, pp. 1509-1512, 2016.
- [41] W. Guo, W. Sun, and Y. Wang, "Multilayer CuO@ NiO hollow spheres: microwave-assisted metal-organic-framework derivation and highly reversible structure-matched stepwise lithium storage," ACS nano, vol. 9, pp. 11462-11471, 2015.
- [42] L. Hu, Y. Huang, F. Zhang, and Q. Chen, "CuO/Cu 2 O composite hollow polyhedrons fabricated from metal–organic framework templates for lithium-ion battery anodes with a long cycling life," Nanoscale, vol. 5, pp. 4186-4190, 2013.
- [43] I. Mondal and U. Pal, "Synthesis of MOF templated Cu/CuO@ TiO 2 nanocomposites for synergistic hydrogen production," Physical Chemistry Chemical Physics, vol. 18, pp. 4780-4788, 2016.
- [44] K. E. Dekrafft, C. Wang, and W. Lin, "Metal- organic framework templated synthesis of Fe2O3/TiO2 nanocomposite for hydrogen production," Advanced materials, vol. 24, pp. 2014-2018, 2012.
- [45] G. Huang, L. Zhang, F. Zhang, and L. Wang, "Metal–organic framework derived Fe 2 O 3@ NiCo 2 O 4 porous nanocages as anode materials for Li-ion batteries," Nanoscale, vol. 6, pp. 5509-5515, 2014.
- [46] Y. V. Kaneti, Q. M. Zakaria, Z. Zhang, C. Chen, J. Yue, M. Liu, X. Jiang, and A. Yu, "Solvothermal synthesis of ZnO-decorated α-Fe 2 O 3 nanorods with highly enhanced gas-sensing performance toward n-butanol," Journal of Materials Chemistry A, vol. 2, pp. 13283-13292, 2014.
- [47] X. Zhou, X. Li, H. Sun, P. Sun, X. Liang, F. Liu, X. Hu, and G. Lu, "Nanosheet-assembled ZnFe2O4 hollow microspheres for high-sensitive acetone sensor," ACS Applied Materials & Interfaces, vol. 7, pp. 15414-15421, 2015.
- [48] H. Hu, B. Guan, B. Xia, and X. W. Lou, "Designed formation of Co3O4/NiCo2O4 double-shelled nanocages with enhanced pseudocapacitive and electrocatalytic properties," Journal of the American Chemical Society, vol. 137, pp. 5590-5595, 2015.
- [49] X. Yang, H. Xue, Q. Yang, R. Yuan, W. Kang, and C.-S. Lee, "Preparation of porous ZnO/ZnFe2O4 composite from metal organic frameworks and its applications for lithium ion batteries," Chemical Engineering Journal, vol. 308, pp. 340-346, 2017.
- [50] L. Hou, L. Lian, L. Zhang, G. Pang, C. Yuan, and X. Zhang, "Self- sacrifice template fabrication of hierarchical mesoporous Bi- Component- Active ZnO/ZnFe2O4 sub- microcubes as superior anode towards high- performance lithium- ion battery," Advanced Functional Materials, vol. 25, pp. 238-246, 2015.
- [51] H. Cao, S. Zhu, C. Yang, R. Bao, L. Tong, L. Hou, X. Zhang, and C. Yuan, "Metal-organic-framework-derived two-dimensional ultrathin mesoporous hetero-ZnFe2O4/ZnO nanosheets with enhanced lithium storage properties for Li-ion batteries," Nanotechnology, vol. 27, p. 465402, 2016.
- [52] W. Zhang, Y. Liu, G. Lu, Y. Wang, S. Li, C. Cui, J. Wu, Z. Xu, D. Tian, and W. Huang, "Mesoporous metal-organic frameworks with size-, shape-, and space- distribution- controlled pore structure," Advanced materials, vol. 27, pp. 2923-2929, 2015.
- [53] G. Huang, F. Zhang, L. Zhang, X. Du, J. Wang, and L. Wang, "Hierarchical NiFe 2 O 4/Fe 2 O 3 nanotubes derived from metal organic frameworks for superior lithium ion battery anodes," Journal of Materials Chemistry A, vol. 2, pp. 8048-8053, 2014.
- [54] G.-C. Li, P.-F. Liu, R. Liu, M. Liu, K. Tao, S.-R. Zhu, M.-K. Wu, F.-Y. Yi, and L. Han, "MOF-derived hierarchical double-shelled NiO/ZnO hollow spheres for high-performance supercapacitors," Dalton Transactions, vol. 45, pp. 13311-13316, 2016.
 [55] X. Xu, K. Cao, Y. Wang, and L. Jiao, "3D hierarchical porous ZnO/ZnCo 2 O 4 nanosheets as high-rate anode material for
- [55] X. Xu, K. Cao, Y. Wang, and L. Jiao, "3D hierarchical porous ZnO/ZnCo 2 O 4 nanosheets as high-rate anode material for lithium-ion batteries," Journal of Materials Chemistry A, vol. 4, pp. 6042-6047, 2016.
- [56] Y. Chen, W. K. Pang, H. Bai, T. Zhou, Y. Liu, S. Li, and Z. Guo, "Enhanced structural stability of nickel-cobalt hydroxide via intrinsic pillar effect of metaborate for high-power and long-life supercapacitor electrodes," Nano letters, vol. 17, pp. 429-436, 2017.
- [57] J. Zhu, S. Tang, H. Xie, Y. Dai, and X. Meng, "Hierarchically porous MnO2 microspheres doped with homogeneously distributed Fe3O4 nanoparticles for supercapacitors," ACS Applied Materials & Interfaces, vol. 6, pp. 17637-17646, 2014.
- [58] Y. Yuan, W. Wang, J. Yang, H. Tang, Z. Ye, Y. Zeng, and J. Lu, "Three-dimensional NiCo2O4@ MnMoO4 core-shell nanoarrays for high-performance asymmetric supercapacitors," Langmuir, vol. 33, pp. 10446-10454, 2017.
- [59] Y. Wang, B. Shang, F. Lin, Y. Chen, R. Ma, B. Peng, and Z. Deng, "Controllable synthesis of hierarchical nickel hydroxide nanotubes for high performance supercapacitors," Chemical Communications, vol. 54, pp. 559-562, 2018.
- [60] S. Liu, S. C. Lee, U. Patil, I. Shackery, S. Kang, K. Zhang, J. H. Park, K. Y. Chung, and S. C. Jun, "Hierarchical MnCo-layered double hydroxides@ Ni (OH) 2 core-shell heterostructures as advanced electrodes for supercapacitors," Journal of Materials Chemistry A, vol. 5, pp. 1043-1049, 2017.

- [61] Q. Zhang, L. Mei, X. Cao, Y. Tang, and Z. Zeng, "Intercalation and exfoliation chemistries of transition metal dichalcogenides," Journal of Materials Chemistry A, vol. 8, pp. 15417-15444, 2020.
- [62] Y. Jiang, Y. Yang, J. Zhu, L. Qiang, T. Ye, L. Li, T. Su, and R. Fan, "Nickel silicotungstate-decorated Pt photocathode as an efficient catalyst for triiodide reduction in dye-sensitized solar cells," Dalton Transactions, vol. 45, pp. 16859-16868, 2016.
- [63] N. J. Vickers, "Animal communication: when i'm calling you, will you answer too?," Current biology, vol. 27, pp. R713-R715, 2017.
- [64] X. Lou and X. Lou, "Mixed Metal Sulfides for Electrochemical Energy Storage and Conversion, Adv," Energy Mater, vol. 8, p. 1701592, 2018.
- [65] S. Chandrasekaran, L. Yao, L. Deng, C. Bowen, Y. Zhang, S. Chen, Z. Lin, F. Peng, and P. Zhang, "Recent advances in metal sulfides: from controlled fabrication to electrocatalytic, photocatalytic and photoelectrochemical water splitting and beyond," Chemical Society Reviews, vol. 48, pp. 4178-4280, 2019.
- [66] J. Yang, W. Liu, H. Niu, K. Cheng, K. Ye, K. Zhu, G. Wang, D. Cao, and J. Yan, "Ultrahigh energy density battery-type asymmetric supercapacitors: NiMoO4 nanorod-decorated graphene and graphene/Fe2O3 quantum dots," Nano Research, vol. 11, pp. 4744-4758, 2018.
- [67] W. Xu, J. Lu, W. Huo, J. Li, X. Wang, C. Zhang, X. Gu, and C. Hu, "Direct growth of CuCo 2 S 4 nanosheets on carbon fiber textile with enhanced electrochemical pseudocapacitive properties and electrocatalytic properties towards glucose oxidation," Nanoscale, vol. 10, pp. 14304-14313, 2018.
- [68] A. Mohammadi, N. Arsalani, A. G. Tabrizi, S. E. Moosavifard, Z. Naqshbandi, and L. S. Ghadimi, "Engineering rGO-CNT wrapped Co3S4 nanocomposites for high-performance asymmetric supercapacitors," Chemical Engineering Journal, vol. 334, pp. 66-80, 2018.
- [69] B. Xie, M. Yu, L. Lu, H. Feng, Y. Yang, Y. Chen, H. Cui, R. Xiao, and J. Liu, "Pseudocapacitive Co9S8/graphene electrode for high-rate hybrid supercapacitors," Carbon, vol. 141, pp. 134-142, 2019.
- [70] J. S. Sanchez, A. Pendashteh, J. Palma, M. Anderson, and R. Marcilla, "Insights into charge storage and electroactivation of mixed metal sulfides in alkaline media: NiCoMn ternary metal sulfide nano-needles forming core-shell structures for hybrid energy storage," Journal of Materials Chemistry A, vol. 7, pp. 20414-20424, 2019.
- [71] W. Lu, M. Yang, X. Jiang, Y. Yu, X. Liu, and Y. Xing, "Template-assisted synthesis of hierarchically hollow C/NiCo2S4 nanospheres electrode for high performance supercapacitors," Chemical Engineering Journal, vol. 382, p. 122943, 2020.
- [72] S. E. Moosavifard, S. Fani, and M. Rahmanian, "Hierarchical CuCo 2 S 4 hollow nanoneedle arrays as novel binder-free electrodes for high-performance asymmetric supercapacitors," Chemical Communications, vol. 52, pp. 4517-4520, 2016.
- [73] Y. M. Chen, Z. Li, and X. W. Lou, "General formation of MxCo3- xS4 (M= Ni, Mn, Zn) hollow tubular structures for hybrid supercapacitors," Angewandte Chemie, vol. 127, pp. 10667-10670, 2015.
- [74] J. Xiao, L. Wan, S. Yang, F. Xiao, and S. Wang, "Design hierarchical electrodes with highly conductive NiCo2S4 nanotube arrays grown on carbon fiber paper for high-performance pseudocapacitors," Nano letters, vol. 14, pp. 831-838, 2014.
- [75] M. Liang, M. Zhao, H. Wang, J. Shen, and X. Song, "Enhanced cycling stability of hierarchical NiCo 2 S 4@ Ni (OH) 2@ PPy core-shell nanotube arrays for aqueous asymmetric supercapacitors," Journal of Materials Chemistry A, vol. 6, pp. 2482-2493, 2018.
- [76] Q. Yang, Y. Liu, M. Yan, Y. Lei, and W. Shi, "MOF-derived hierarchical nanosheet arrays constructed by interconnected NiCoalloy@ NiCo-sulfide core-shell nanoparticles for high-performance asymmetric supercapacitors," Chemical Engineering Journal, vol. 370, pp. 666-676, 2019.
- [77] Y. Li, H. Gao, Z. Sun, Q. Li, Y. Xu, C. Ge, and Y. Cao, "Tuning morphology and conductivity in two-step synthesis of zinccobalt oxide and sulfide hybrid nanoclusters as highly-performed electrodes for hybrid supercapacitors," Journal of Solid State Electrochemistry, vol. 22, pp. 3197-3207, 2018.
- [78] Y. Zhu, S. An, X. Sun, D. Lan, J. Cui, Y. Zhang, and W. He, "Core-branched NiCo2S4@ CoNi-LDH heterostructure as advanced electrode with superior energy storage performance," Chemical Engineering Journal, vol. 383, p. 123206, 2020.
- [79] T. Tang, S. Cui, W. Chen, H. Hou, and L. Mi, "Bio-inspired nano-engineering of an ultrahigh loading 3D hierarchical Ni@ NiCo 2 S 4/Ni 3 S 2 electrode for high energy density supercapacitors," Nanoscale, vol. 11, pp. 1728-1736, 2019.
- [80] W. He, C. Wang, H. Li, X. Deng, X. Xu, and T. Zhai, "Ultrathin and porous Ni3S2/CoNi2S4 3D- network structure for superhigh energy density asymmetric supercapacitors," Advanced Energy Materials, vol. 7, p. 1700983, 2017.
- [81] L. Hou, Y. Shi, S. Zhu, M. Rehan, G. Pang, X. Zhang, and C. Yuan, "Hollow mesoporous hetero-NiCo 2 S 4/Co 9 S 8 submicrospindles: unusual formation and excellent pseudocapacitance towards hybrid supercapacitors," Journal of Materials Chemistry A, vol. 5, pp. 133-144, 2017.
- [82] J. Li, N. Luo, F. Wan, S. Zhao, Z. Li, W. Li, J. Guo, P. R. Shearing, D. J. Brett, and C. J. Carmalt, "Defected vanadium bronzes as superb cathodes in aqueous zinc-ion batteries," Nanoscale, vol. 12, pp. 20638-20648, 2020.
- [83] T. Zhang, L.-B. Kong, M.-C. Liu, Y.-H. Dai, K. Yan, B. Hu, Y.-C. Luo, and L. Kang, "Design and preparation of MoO2/MoS2 as negative electrode materials for supercapacitors," Materials & Design, vol. 112, pp. 88-96, 2016.
- [84] P. Asen, M. Haghighi, S. Shahrokhian, and N. Taghavinia, "One step synthesis of SnS2-SnO2 nano-heterostructured as an electrode material for supercapacitor applications," Journal of Alloys and Compounds, vol. 782, pp. 38-50, 2019.
- [85] Y. Huang, T. Shi, S. Jiang, S. Cheng, X. Tao, Y. Zhong, G. Liao, and Z. Tang, "Enhanced cycling stability of NiCo2S4@ NiO core-shell nanowire arrays for all-solid-state asymmetric supercapacitors," Scientific reports, vol. 6, pp. 1-10, 2016.
- [86] N. I. Chandrasekaran, H. Muthukumar, A. D. Sekar, A. Pugazhendhi, and M. Manickam, "High-performance asymmetric supercapacitor from nanostructured tin nickel sulfide (SnNi2S4) synthesized via microwave-assisted technique," Journal of Molecular Liquids, vol. 266, pp. 649-657, 2018.
- [87] N. S. Arul, L. Cavalcante, and J. In Han, "Facile synthesis of ZnS/MnS nanocomposites for supercapacitor applications," Journal of Solid State Electrochemistry, vol. 22, pp. 303-313, 2018.
- [88] B. Burscher, J. van Spanje, and C. H. de Vreese, "Owning the issues of crime and immigration: The relation between immigration and crime news and anti-immigrant voting in 11 countries," Electoral studies, vol. 38, pp. 59-69, 2015.
- [89] T. Anitha, A. E. Reddy, I. K. Durga, S. S. Rao, H. W. Nam, and H.-J. Kim, "Facile synthesis of ZnWO4@ WS2 cauliflower-like structures for supercapacitors with enhanced electrochemical performance," Journal of Electroanalytical Chemistry, vol. 841, pp. 86-93, 2019.
- [90] P. Pazhamalai, K. Krishnamoorthy, S. Sahoo, V. K. Mariappan, and S.-J. Kim, "Copper tungsten sulfide anchored on Ni-foam as a high-performance binder free negative electrode for asymmetric supercapacitor," Chemical Engineering Journal, vol. 359, pp. 409-418, 2019.